

STAGE 1

OFFERING A CHOICE OF 28 LOTS RANGING FROM 289M² TO 403M², STAGE 1 IS WELL PLACED IN THE ESTATE.

Build your dream home within an inspired inclusive community today. Choose your builder partner to create your dream home from one of the top local or national builders operating in the area.

Streamline the day-to-day with easy access to transport and shopping, while also enjoying plenty of ways to escape the daily routine. The area's best schools, cafés and sports facilities are only a short drive from home.

MASTERPLAN



STAGE 2 **COTTONWOOD DRIVE** 210 SOLD SOLD 211 212 213 262m² SOLD SOLD SOLD SOLD 207 SOLD SOLD SOLD **217** SOLD 201 SOLD 205 356m² **IUT STREET** BUTTERNUT STREET **221** SOLD SOLD **210** SOLD SOLD 312m² 201 SOLD SOLD SIZM²

STAGE 2

OFFERING A CHOICE OF 22 LOTS RANGING FROM 217M² TO 362M², STAGE 2 IS WELL PLACED IN THE ESTATE.

Build your dream home within an inspired inclusive community today. Choose your builder partner to create your dream home from one of the top local or national builders operating in the area.

Streamline the day-to-day with easy access to transport and shopping, while also enjoying plenty of ways to escape the daily routine. The area's best schools, cafés and sports facilities are only a short drive from home.

MASTERPI.AN





STAGE 3

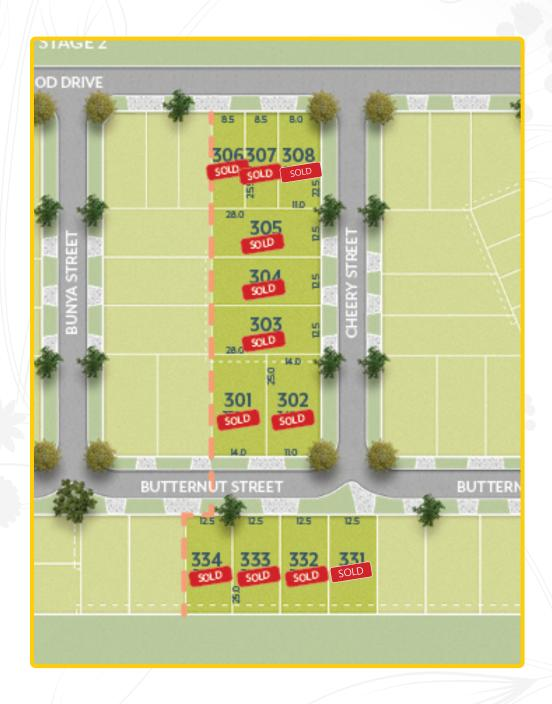
OFFERING A CHOICE OF 34 LOTS RANGING FROM 212M² TO 430M², STAGE 3 IS WELL PLACED IN THE ESTATE.

Build your dream home within an inspired inclusive community today. Choose your builder partner to create your dream home from one of the top local or national builders operating in the area.

Streamline the day-to-day with easy access to transport and shopping, while also enjoying plenty of ways to escape the daily routine. The area's best schools, cafés and sports facilities are only a short drive from home.

MASTERPLAN





STAGE 3A

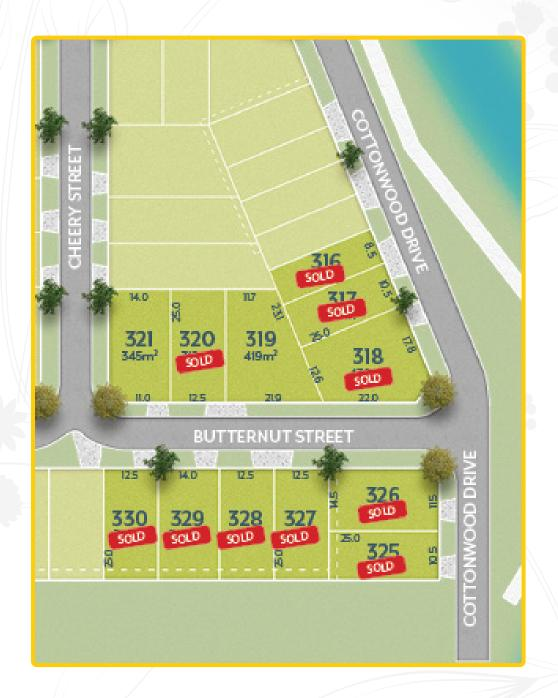
OFFERING A CHOICE OF 12 LOTS RANGING FROM 217M² TO 350M², STAGE 3A IS WELL PLACED IN THE ESTATE.

Build your dream home within an inspired inclusive community today. Choose your builder partner to create your dream home from one of the top local or national builders operating in the area.

Streamline the day-to-day with easy access to transport and shopping, while also enjoying plenty of ways to escape the daily routine. The area's best schools, cafés and sports facilities are only a short drive from home.

MASTERPLAN





STAGE 3B

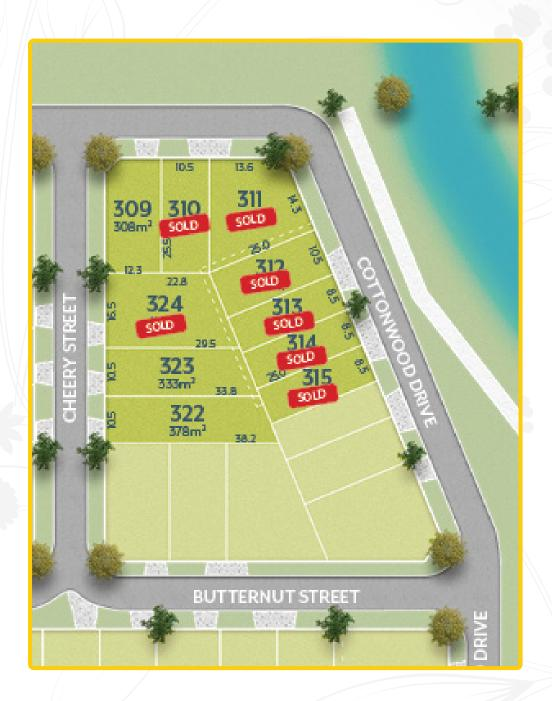
OFFERING A CHOICE OF 12 LOTS RANGING FROM 212M² TO 430M², STAGE 3B IS WELL PLACED IN THE ESTATE.

Build your dream home within an inspired inclusive community today. Choose your builder partner to create your dream home from one of the top local or national builders operating in the area.

Streamline the day-to-day with easy access to transport and shopping, while also enjoying plenty of ways to escape the daily routine. The area's best schools, cafés and sports facilities are only a short drive from home.

MASTERPI.AN





STAGE 3C

OFFERING A CHOICE OF 12 LOTS RANGING FROM 212M² TO 432M², STAGE 3C IS WELL PLACED IN THE ESTATE.

Build your dream home within an inspired inclusive community today. Choose your builder partner to create your dream home from one of the top local or national builders operating in the area.

Streamline the day-to-day with easy access to transport and shopping, while also enjoying plenty of ways to escape the daily routine. The area's best schools, cafés and sports facilities are only a short drive from home.

MASTERPI.AN





405 Epping Road, Wollert VIC

1800 440 473 | sales@acaciavillage.com.au | acaciavillage.com.au

Proudly developed by

